Abstract: Crop lifecycle management is important for crop care and maintenance throughout its life. The existing recommendation and expert systems do not provide advice for the entire crop lifecycle. However, each stage of the crop's lifecycle necessitates a different set of recommendations. As a result, this paper proposed a recommendation system based on sensor data and rule-based extraction from expert people to provide crop management advice throughout its lifecycle. The proposed system's rules are built around IF-THEN situations. The proposed system will analyze the data by searching for relationships between input data and rule-based using a PHP script to define the best recommendation for farmers. This proposed system was put into action in a greenhouse dome in Chiang Mai, Thailand. Farmers were overwhelmingly pleased with it, giving it a 96% satisfaction rating.

Keywords: Scrop lifecycle, crop lifecycle management, recommendation system, expert system

# 1. INTRODUCTION

Crop lifecycle is defined as the sequence of crop changes and crop growth from the start to the end of crop life [1]. The typical crop has four stages: seed, germination, seedling, and adult crop as shown in Figure 1. The seeds stage is the first stage of crop lifecycle by putting seeds in soil. The next stage is germination. The seeds require the proper conditions such as correct temperature, appropriate water, etc. for beginning to sprout. The seedling stage is the growing of a very young crop after germination that starts growing toward the sunlight. Crop requires water, sunlight, nutrients, and proper temperature to grow and to survive. The last stage is mature crop that has roots, leaves, stem, etc.

Crop lifecycle management refers to the methods or processes used to care for a crop during its life cycle. Farmers must manage the crop-care process at each stage of the crop's lifecycle. Irrigation, weed control, fertilizer

# **RULE BASED** RECOMMENDATION SYSTEM **TO SUPPORT CROP LIFECYCLE** MANAGEMENT

Paweena Suebsombut (1,2) Aicha Sekhari (1) Pradorn Sureephong (2) Abdelaziz Bouras (3)

(1) DECISION AND INFORMATION SYSTEMS FOR PRODUCTION SYSTEMS, UNIVERSITÉ LUMIÈRE LYON 2. FRANCE

> (2)COLLEGE OF ARTS, MEDIA AND TECHNOLOGY, CHIANG MAI UNIVERSITY, THAILAND

(3) DEPARTMENT OF COMPUTER SCIENCE AND ENGINEERING, COLLEGE OF ENGINEERING, QATAR UNIVERSITY, QATAR

- application, disease control, pest control, and pruning are all part of the maintenance procedures. As a result, human knowledge is as valuable as the knowledge of an expert. However, it is not only expert knowledge that is required, but also smart farm technologies that are necessary for crop lifecycle management. Based on this, a recommendation system or expert system is critical for crop lifecycle management.
- Crop lifecycle management refers to the methods or processes used to care for a crop during its life cycle. Farmers must manage the crop-care process at each stage of the crop's lifecycle. Irrigation, weed control, fertilizer application, disease control, pest control, and pruning are all part of the maintenance procedures. As a result, human knowledge is as valuable as the knowledge of an expert. However, it is not only expert knowledge that is required, but also smart farm technologies that are necessary for crop lifecycle management. Based on this, a recommendation system or expert system is critical for crop lifecycle management.

#### **12. LITERATURE REVIEW**

Smart Farm (SF) refers to the incorporation of communication and information technologies into farm sensor devices and equipment. The Internet of Things (IoT) is a critical smart technology for SF applications. Farmers can now use IoTs to improve farm and crop management efficiency in areas such as fertilization, irrigation, disease control, soil, and so on. Soil mapping with variable rate pesticide application assists farmers in reducing pesticide use and costs by estimating the amount of pesticide spraying in each farm area [3][4][5][6]. To manage water resources for irrigation, the irrigation system-based Internet of Things (IoT) technology simulates crop and field water requirements using sensing data such as soil moisture, evaporation rate, air temperature, relative humidity, and so on. [7] [8] [9] [10] [11]. Robotic weed management detects and eliminates weeds in the field [12] [13] [14]. A survey robot with an electronic nose for soil sensing and a flying drone forecasts agricultural weather and monitors the farm to keep crop and farm conditions informed. Farmers can employ robots to detect soil nutrients and determine when to apply fertilizer and when to spray insecticides on crops. [15] [16].

Recommendation systems are machine learning systems that assist farmers in solving problems based on their information. In the agricultural sector, recommendation systems are used to provide solutions based on the system's data analysis. For example, an appropriate fertilizer identification-based random forest algorithm used three parameters to distribute the rating for fertilizer recommendation: market price of crop, year of crop cultivation, and yield/area ratio [17]. Data is analyzed using the K-Nearest Neighbor, CHAID, and Nave Bayes algorithms to advise farmers on chemical application to crops [18] [19]. An Expert System (ES) is described by Durkin as "a computer program designed to model the problem solving ability of a human expert" [20]. It is a system for making decision and solving problems. It is related to knowledge and procedures or rules to apply the knowledge. Both knowledge and logic are derived from the experiences of a subject matter expert [21]. ES in agricultural research is also focusing on crop management, crop diseases, and insect pest diagnosis [22] [23] [24] [25], as well as providing irrigation and fertilization advice based on rules [26]. Image processing is used to identify crop diseases and make recommendations based on expert knowledge [27] [28].

According to a review of the literature, smart farm is the use of smart devices and technologies such as sensors to collect, monitor, and control for crop management by setting threshold values for analysis and control. Meanwhile, recommendation systems make recommendations to farmers based on data from the systems (Content Base or Collaborative Filtering) and assess the situation using machine learning techniques. Furthermore, expert systems offer expert advice only in response to a farmer's question to the system. These systems and applications, on the other hand, do not manage crops based on their lifecycle.

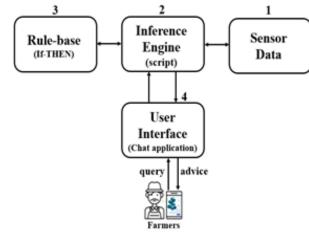
As a consequence, managing crop lifecycles based on sensing data and expert knowledge to provide advice to farmers during crop lifecycles is extremely challenging. As a result, this paper aims to propose a recommendation system based on a combination of sensor data and expert rulebased to provide farmers with appropriate crop lifecycle management advice.

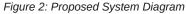
#### 3. SYSTEM PROJECT PROPOSED

#### 3.1. System Diagram

The proposed rule-based recommendation system recommends to farmers only five crop maintenance processes: fertilization, irrigation, pest control, weed control, and disease control. The proposed system analyzes sensor data with a rule base extracted from expert knowledge to provide appropriate suggestions to farmers.

**Figure 2** illustrates the diagram of the proposed system comprising four components. The first part is input data using sensor devices such as soil sensor, humidity sensor, etc. to collect field environment data such as soil moisture, relative humidity, etc. as described in Table 1. The second part is inference engine using PHP script to analyze input data and rule base derived from expert knowledge to make appropriate recommendations to farmers. The third component is the rule-base, which is captured and created using the Knowledge Engineering (KE) technique based on the expert's knowledge extraction.





The 'IF-THEN' relationship situations serve as the foundation for the rules. The fourth component is the user interface, which serves as a medium of communication between farmers and the system via the Line application. Farmers can use the Line application to monitor the environment in their fields. Furthermore, farmers can send their queries to the system via the Line chatbox and receive recommendations from the system based on the input data and rule-base.

#### 3.2. Data collection

#### 3.2.1. Sensor Data

The sensors listed and described in **Table 1** are used to collect data relevant to the proposed system. These parameters and data play a significant role in crop lifecycle management. Soil moisture and temperature data have an effect on irrigation during the crop lifecycle. Water temperature, air temperature, and relative humidity (RH) data all have an impact on crop irrigation decision-making. The ph. of the soil, the ph. of the water, and the EC of the water all have an impact on crop fertilization. Crop growth is affected by light and UV data. Disease control, insect pest control, and weed control are all influenced by light, UV, air, and soil data. As a result, these parameters and data are taken into account when making recommendations for crop management throughout its lifecycle.

#### 3.2.2. Expert's Knowledge

The expert knowledge relating to the proposed system is captured from five expert persons using the Knowledge Engineering (KE) technique by interviewing each expert person following the crop lifecycle questionnaire. The captured knowledge of each expert is extracted using a knowledge matrix, which is created by matching knowledge and parameters to define the knowledge conflict among five experts as shown in **Table 2**. The best practice among five experts is provided by the knowledge conflict. The rule-base is built using best practices.

### 4. IMPLEMENTATION AND RESULTS

In this paper, the proposed system project was implemented to Lettuce cultivation to manage its lifecycle during entire cultivation. The Lettuce is a well-known leafy vegetable with numerous applications ranging from salad to medicinal products. One of the most significant leafy vegetable crop in the world is Lettuce. [29][30]. Since the concept of green products has become popular around the world, lettuce has grown in popularity not only for food applications but also in a variety of forms with other specific applications [31].

| Sensor                         | Data Collection                                  | Description  |
|--------------------------------|--|--|
| Soil<br>moisture               | - Soil moisture                                  | - Measure the water<br>content in soil in terms<br>of percentage   |
|                                | - Soil temperature                               | - Measure heat and cool<br>in soil (%)   |
| Soil ph                        | - Soil ph  | Measure of the<br>alkalinity and acidity in<br>soil which effect to<br>productivity and<br>fertility of crop   |
| Water EC<br>and<br>temperature | - Water Electrical<br>Conductivity               | - Measure the water's<br>fertility which is<br>relevant to fertilization   |
|                                | - Water temperature                              | - Measure hot and cool<br>in soil which effect to<br>crop's fertility  |
| Water ph                       | - Water ph.                                      | Measure of the alkalinity and acidity in water   |
| Air<br>temperature             | - Air temperature<br>- Relative humidity<br>(RH) | Both temperature and<br>RH impact to close and<br>open of crop's leaves<br>stomata   |
| Light                          | - Light intensity                                | <ul> <li>Light intensity impact<br/>to photosynthesis of<br/>crop to generate food for<br/>itself</li> <li>Measures to avoid crop<br/>burns</li> </ul> |
| UV                             | - UV index                                       | - UV influences to the<br>lifecycle of crop, we<br>measure it to avoid this<br>issue.  |

Table 1: List of sensors and Data collection

According to Tridge based FAO data, the global production volume of lettuce increased from 22.58 million metric tons in 2005 to 29.13 million metric tons in 2019 [32]. As a result, the use case for this paper will be the management of the lettuce lifecycle. **Figure 3** depicts the lifecycle of lettuce. Sowing seeds in the soil is what the seeds stage entails. Water, warmth, and oxygen are required for seed germination. The stage at which the shoot reaches the surface is known as sprouting. The seedling has only two leaves, and their leaves are vulnerable to a variety of elements. Lettuce will grow to the third true leaf unfolded, a head will form, and 50% of the head size will be reached before we can harvest the crop. The total production lifecycle of lettuce is 45 days.

| Management             | Crop lifecycle |                                       |   |  |
|------------------------|----------------|---------------------------------------|---|--|
| process                | Seed           | Germination                           | Seedling  | Mature   |
| Irrigation             |                | Irrigate 2 times<br>a day, 50 ml/time | 100 ml/time<br>- If high<br>temperature<br>need to<br>irrigate during | - Irrigate 2<br>times a day,<br>150 ml/time<br>- If high<br>temperature<br>need to<br>irrigate during<br>day |
| Fertilization          | No fertilizer  | No fertilizer                         | should: 5-6.5<br>- If ph value<br>is out of range                     | Ph value<br>should: 5-6.5<br>- If ph value<br>is out of range<br>, put fertilizer                            |
| Diseases<br>Control    | No disease     | Spray Boron<br>once a week            | Spray   | Spray boron 2<br>times a week  |
| Insect pest<br>Control | No insects     | No insect                             | might have<br>insect, should  | If high<br>humidity,<br>might have<br>insect, should<br>cover by net   |
| Weeds<br>Control       | No weeds       |                                       |   | Check weed   |

 Table 2: Sample of captured knowledge to manage general

 crop type in knowledge matrix

The implemented location is located in Chiang Mai province, Thailand (18.7453356, 98.9802234). As shown in Figure 4, the sensor devices (see **Table 1**) are installed in greenhouses for data collection. The expert's knowledge is captured using KE technique and extracted as illustrated in **Table 3**. The rule-based to manage Lettuce lifecycle is constructed based on the extraction results.

**Figure 4** shows the sensor devices installed in the greenhouse for input sensing data collection. The soil sensors (moisture, ph, and EC) are installed into the Lettuce pots. The air sensors (humidity, temperature, light, and UV) are installed in the middle of the greenhouse. The water sensors (temperature, ph, and EC) are installed in the blue box outside the greenhouse. All input data collected are stored in the cloud database.

Table 3 depicts a sample of expert's knowledge relevant to Lettuce management during its entire lifecycle. In terms of irrigation, the Lettuce requires different amount of water for growing. Hence, farmers have to irrigate Lettuce in different amount of water. In addition, farmers need to control the field environment inside greenhouse to suitable for Lettuce cultivation. However, farmers need to monitor soil water content and weather inside the greenhouse to analyze an appropriate amount of water for irrigation. In terms of fertilizer application, farmers need to check soil ph and EC value for soil fertility monitoring and control for Lettuce growth. In terms of pest control, farmers have to know the weather conditions such as humidity, temperature, etc. that might impact to insect attack. In terms of diseases control, the weather conditions are very significant effecting to Lettuce diseases especially light intensity, temperature, and humidity. Hence, farmers have to know these value for decision-making to prevent Lettuce from the attack of insect pests. In terms of weeds control, the weather and irrigation method are impact to weeds occurring. Therefore, farmers

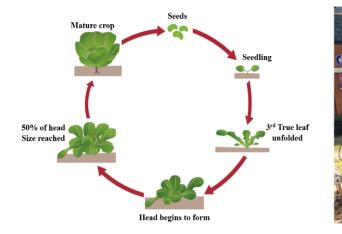


Figure 3: Lettuce lifecycle stages [33]

have to the weather conditions and manage irrigation to avoid weeds occurrence. Based on the knowledge captured and extraction as shown in **Table 3**, the rule-base is constructed based on the expert's knowledge extraction and matching with parameter collected by sensor, for example;

### Rule 1:

IF Soil moisture between 40% - 60% AND Water Temperature between 15-25 °C THEN no irrigation Rule 2: IF Soil Moisture less than 40% AND Water Temperature between 15-25 °C THEN Turn ON drip irrigation Rule 3: IF Soil PH is over than 7 AND Water PH is over than 7 THEN Decrease soil PH and water PH by putting aluminum sulfate in soil and water Rule 4: IF Air Temperature between 18°C-25°C AND Light Intensity over than 700 THEN Increase the dark by cover the Lettuce with the black shade Rule 5: IF Air Temperature is lower than 25°C AND Relative Humidity is over 80% THEN See field, if attacked by insects, spray Dimecron (0.05%) and malathion (0.05%)



Figure 4: Sensors installation in greenhouse for data collection

The sensor data collected is analyzed rule-based to provide an appropriate recommendation to management during its lifecycle. Farmers can monitor sensor data and manage the lettuce lifecycle, such as irrigation, fertilization, etc., via the Line chat application. Based on the implementation, farmers are pleased with the proposed system for managing lettuce production, with a total satisfaction rate of 96%, as shown in **Table 4**.

Table 4 illustrates the satisfaction of three farmers after implementing the proposed recommendation system. This satisfaction survey has a rating scale of 5 to 1, with 5 representing very satisfied and 1 representing unsatisfied. The total score for each topic is 15 points. Based on the results, farmers are very satisfied with our proposed recommendation system with a 96% satisfaction rate because the system helps them to manage and to care for the lettuce during its lifecycle.

# 5. DISCUSSION AND CONCLUSION

This paper proposed a recommendation system for crop lifecycle management that is based on sensor data and rules. Lettuce is the use case in this paper because its demand is increasing year after year, as are the global market's needs. Irrigation, fertilization, disease control, insect control, and weed control are the five processes used in this system to manage and care for the lettuce. Sensor data is collected by installing sensor devices in the greenhouse. Furthermore, the rule-based are created by extracting captured knowledge from experts. Three farmers in Chiang Mai, Thailand, are implementing the proposed recommendation system. According to farmer satisfaction results, we discovered that farmers are very satisfied with

# RULE BASED RECOMMENDATION SYSTEM...

| Management<br>process  | Lettuce<br>lifecycle                          | Knowledge  |
|------------------------|---|--|
| Irrigation             | Seeds   | Put water 2 times a day, 100 ml/time<br>Soil moisture: 20-40%                |
|                        | Seedling                                      | Put water 2 times a day, 150 ml/time   |
|                        | 0   | Soil moisture: 20-40%  |
|                        | 3 true  | Put water 2 times a day, 350 ml/time   |
|                        | leaf<br>unfolded                              | Soil moisture: 30-55%  |
|                        | Head  | Put water 2 times a day, 500 ml/time   |
|                        | begins to                                     | Soil moisture: 30-60%  |
|                        | form  |  |
|                        | 50% of  | Put water 2 times a day, 700 ml/time   |
|                        | head size<br>reached                          | Soil moisture: 35-65%  |
|                        | Mature  | Put water 2 times a day, 1000 ml/time  |
|                        | Lettuce                                       | Soil moisture: 50-75%  |
| Fertilizer             | Seeds   | No fertilization   |
| application            | Secus   | Soil ph: 5.5-7   |
| аррисацон              | Seedling                                      | No fertilization   |
|                        | seconing                                      | Soil ph: 5.5-7   |
|                        | 3 true  | Put calcium to soil  |
|                        | leaf  | Soil ph: 5.5-7   |
|                        | unfolded<br>Head                              | Soil phy 5.5.7   |
|                        | head<br>begins to                             | Soil ph: 5.5-7<br>Soil EC: 1.0 – 1.2 ms/cm                                   |
|                        | form  |  |
|                        | 50% of  | Soil ph: 5.5-7   |
|                        | head size                                     | Soil EC: 1.2 – 1.4 ms/cm   |
|                        | reached<br>Mature                             | Soil ph: 5.5-7   |
|                        | Lettuce                                       | Soil EC: 1.0 – 1.2 ms/cm   |
| Insect pest<br>control | Seeds   | No insect attack   |
| control                | Seedling                                      | No insect attack   |
|                        | 3 true<br>leaf                                | Need to check temperature, if too high<br>might be attacked, should cover by |
|                        | unfolded                                      | transparent net  |
|                        | Head  | Need to check temperature, if too high                                       |
|                        | begins to                                     | might be attacked, should cover by   |
|                        | form<br>50% of                                | transparent net<br>Need to check temperature, if too high                    |
|                        | head size                                     | might be attacked, should cover by   |
|                        | reached                                       | transparent net  |
|                        | Mature<br>Lettuce                             | Need to check temperature, if too high<br>might be attacked, should cover by |
|                        |   | transparent net  |
| Diseases               | Seeds   | No diseases  |
| Control                | Seedling                                      | No diseases  |
|                        | 3 true  | If high temperature or light intensity, might                                |
|                        | leaf  | be burned, should cover by shading   |
|                        | unfolded<br>Head                              | If high relative humidity or soil moisture                                   |
|                        | begins to                                     | might be occurred diseases. Should control                                   |
|                        | form  | humidity.  |
|                        | 50% of  | If high relative humidity or soil moisture                                   |
|                        | head size<br>reached                          | might be occurred diseases. Should control<br>humidity.                      |
|                        | Mature  | If high relative humidity or soil moisture                                   |
|                        | Lettuce                                       | might be occurred diseases. Should control<br>humidity.                      |
| Weeds                  | Seeds   | No need to check weeds   |
| Control                | Seedling                                      | Check once a week  |
| Control                |   | al 1   |
| Control                | 3 true  | Check once a week  |
|                        | leaf  | Check once a week  |
| Control                |   | Check once a week Check 2 times a week                                       |
| Control                | leaf<br>unfolded                              |  |
| Control                | leaf<br>unfolded<br>Head<br>begins to<br>form | Check 2 times a week   |
| Control                | leaf<br>unfolded<br>Head<br>begins to         |  |

| Management<br>process | Lettuce<br>lifecycle | Knowledge      |
|-----------------------|----------------------|----------------|
|                       | Mature<br>Lettuce    | Check everyday |

Table 3: Sample of knowledge captured from expert relating to Lettuce lifecycle management

| Topics   | Score |  |
|--|-------|--|
| Interaction ability of system between user and system          |       |  |
| User friendly of the system                                    |       |  |
| Usability of the system  | 15    |  |
| Accessibility of system in everywhere and every time           |       |  |
| The smoothness of interaction between users and system         |       |  |
| Effectiveness of internet connection between user and system   |       |  |
| Visibility and clearness of video, text, voice                 |       |  |
| Ability to support the decision of users for crop maintenance  |       |  |
| Ability to support users for crop maintenance more effectively |       |  |
| Ability to response users requirement                          |       |  |
| Total Score  | 144   |  |
| Total (%)  | 96    |  |

Table 4: Farmers' satisfaction to proposed recommendation system

our proposed recommendation system, with a 96 percent satisfaction rate.

However, this recommendation system only provides advice for one type of soil (mixed organic soil), which is a limitation of this system because there are several soil types. Furthermore, each soil type has a unique impact on crop management, particularly crop irrigation management. In the future, we will develop a rule based on different soil types for more general use by farmers. Moreover, we will analyze and compare the Lettuce yield and quality when the proposed recommendation system for Lettuce lifecycle management is implemented versus the conventional method for Lettuce lifecycle management.

#### REFERENCES

 Image: The North American
 Technology.
 Technology.
 North American

 Farmer:
 Farming+Science+
 Technology.
 2017.
 Website:

 https://northamericanfarmer.com/science/life-cycle-of-a-plant/
 Retrieved on June 29, 2021.
 2021.

[2] Memphiscottonmuseum. Life Cycle of Crop. 2015. Available online: https://www.slideshare.net/memphiscottonmuseum/the-life-cycle-of-cotton (Retrieved on 1 July 2021) [3] Batte MT, Ehsani MR. The economics of precision guidance with auto-boom control for farmer-owned agricultural sprayers. Comput Electron Agric 53(1):28–44. 2006.

[4] Gerhards R, Sökefeld M. Precision farming in weed control – sytem components and economic benefits. In: Stafford J, Werner A (eds) Precision agriculture. Wageningen Academic Publishers, Wageningen, pp 229–234. 2003.

[5] Timmermann C, Gerhards R, Kühbauch W. The economic impact of site-specific weed control. Precis Agric 4:249–260. 2003.

[6] Dammer KH, Wartenberg G. Sensor-based weed detection and application of variable herbicide rates in real time. Crop Prot 26(3):270–277. 2007.

[7] Supreetha MA, Mundada MR, Pooja JN. Design of a smart water-saving irrigation system for agriculture based on a wireless sensor network for better crop yield. 93– 104. 2019.

https://doi.org/10.1007/978-981-13-0212-1\_11

[8] Goap A, Sharma D, Shukla AK, Rama Krishna C. An IoT based smart irrigation management system using machine learning and open source technologies. Comput Electron Agric 155:41–49. 2018. https://doi.org/10.1016/j.compag.2018.09.040
[9] Prathibha, S.R., Hongal, A. and Jyothi, M.P. IoT based monitoring system in

smart agriculture. In 2017 international conference on recent advances in electronics and communication technology (ICRAECT) (pp. 81-84). IEEE. March 2017. [10] Rajkumar, M.N., Abinaya, S. and Kumar, V.V. Intelligent irrigation system—An

IOT based approach. In 2017 International Conference on Innovations in Green Energy and Healthcare Technologies (IGEHT) (pp. 1-5). IEEE. March 2017.

[11] Elijah O, Rahman TA, Orikumhi I, Leow CY, Hindia MN. An overview of Internet of Things (IoT) and data analytics in agriculture: benefits and challenges. IEEE Internet Things J 5:3758–3773. 2018. https://doi.org/10.1109/JIOT.2018.2844296
[12] Reddy, N.; Reddy, A.; Kumar, J. A critical review on agricultural robots. Int. J. Mech. Eng. Technol. (IJMET). 2016.

[13] Hameed, I.A. A Coverage Planner for Multi-Robot Systems in Agriculture. In Proceedings of the IEEE International Conference on Real-time Computing and Robotics (RCAR), Kandima, Maldives, 1–5 August 2018; pp. 698–704. 2018.

[14] Ball, D.; Ross, P.; English, A.; Patten, T.; Upcroft, B.; Fitch, R. Robotics for Sustainable Broad-Acre Agriculture. Available online: https://www.researchgate.net/publication/283722961\_Robotics\_for\_Sustainable\_Bro ad- Acre\_Agriculture (Retrived on 1 July 2021).

[15] Pobkrut, Theerapat, and Teerakiat Kerdcharoen.Soil sensing survey robots based on electronic nose. Control, Automation and Systems (ICCAS). 14th International Conference on. IEEE. 2014.

[16] Tongrod, Nattapong, Adisorn Tuantranont, and Teerakiat Kerdcharoen. Adoption of precision agriculture in vineyard. Electrical Engineering/Electronics, Computer, Telecommunications and Information Technology, ECTI-CON 2009. 6th International Conference on. Vol. 2. IEEE. 2009.

[17] Kiran Shinde, Jerrin Andrei, Amey Oke. Web Based Recommendation System for Farmers, International Journal on Recent and Innovation Trends in Computing and Communication ISSN: 2321-8169 Volume: 3 Issue: 3 1444 – 1448. 2015.

[18] Rohit Kumar Rajak.Crop Recommendation System to Maximize Crop Yield using Machine Learning echnique. International Research Journal of Engineering and Technology (IRJET) e-ISSN: 2395-0056 Volume: 04 Issue: 12. December 2017.

[19] S.Pudumalar. Crop Recommendation System for Precision Agriculture. IEEE Eighth International Conference on Advanced Computing (ICoAC). 2016.

[20] Sriram, N. and Philip, H. Expert System for Decision Support in Agriculture. TNAU Agritech. 2016.

 $\ensuremath{\left[21\right]}$  Kumar, Y. and Jain, Y. Research aspects of expert system. Int. J. Comput. Bus. Res, 1(11). 2012.

[22] Chakraborty, P. and Chakrabarti, D.K. A brief survey of computerized expert systems for crop protection being used in India, Progress in Natural Science. pp. 469-473. 2008.

[23] Chu YunChiang, Chen TenHong, Chu-YC, and Chen-TH. Building of an expert system for diagnosis and consultation of citrus diseases and pests, Journal of Agriculture and Forestry, 48, pp. 39-53. 1999.

[24] Plant, R.E., Zalom, F.G., Young, J.A. and Rice, R.E. CALEX/peaches, an expert system for the diagnosis of peach and nectarine disorders, Horticulture Science, 24. pp. 700. 1989.

[25] Robinson, B. Expert Systems in Agriculture and Long-term research, Canadian Journal of Plant Science, 76. pp. 611-617. 1996.

[26] Rafea, A., Hassen, H. and Hazman, M. Automatic knowledge acquisition tool for irrigation and fertilization expert systems. Expert systems with Applications, 24(1), pp.49-57. 2003.

[27] Lai, Jun-Chen, Ming Bo, Shao-Kun Li, Ke-Ru Wang, Rui-Zhi Xie, and Shi-Ju Gao. "An image-based diagnostic expert system for corn diseases." Agricultural Sciences in China 9, no. 8, 1221-1229, 2010.

[28] González-Andújar, José Luis. Expert system for pests, diseases and weeds identification in olive crops Expert Systems with Applications 36, no. 2. 3278-3283. 2009.

[29] Shatilov, M.V., Razin, A.F. and Ivanova, M.I. Analysis of the world lettuce market. In IOP Conference Series: Earth and Environmental Science. Vol. 395. No. 1, p. 01205. IOP Publishing. November 2019.

[30] Soldatenko, A.V., Pivovarov, V.F., Razin, A.F., Meshcheryakova, R.A., Shatilov, M.V., Ivanova, M.I., Taktarova, S.V. and Razin, O.A. The economy of vegetable growing: the state and the present. Vegetable crops of Russia, (5), pp.63-68. 2018.

 [31] Das, R. and Bhattacharjee, C. Lettuce. In Nutritional Composition and Antioxidant Properties of Fruits and Vegetables pp. 143-157. Academic Press. 2020.
 [32] Tridge. Global Production of Lettuce. 2020. Available online:

https://www.tridge.com/intelligences/lettuce/production (Retrieved on June 30 2021). [33] Thomas, J.A. Investigating optimum wavelength (s) for growth of Lactuca sativa, L. using tunable LED sources and developing thin-film filters for glass greenhouses. 2020.